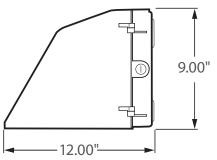
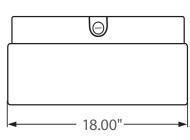


18" WALL PACK - FULL CUT-OFF FIXTURES







Incredible 75,000 hrs

GENERAL DESCRIPTION

Neptun's LED Full Cut-Off Wall Pack fixtures feature classic form and durability to make it an excellent choice for new construction or retrofit applications. LED-21 series fixtures feature high output LED's and custom engineered optics to provide excellent uniformity and efficiency. It can replace existing HID & HPS fixtures up to 250 Watts.

APPLICATION

- Building Accent Lighting
- Landscape Lighting
- Security Lighting
- Parking Lot Lighting
- Area Lighting
- Storage Area Lighting
- Stairwell Lighting
- Passageway Lighting

ORDERING INFORMATION

STRUCTURE, MATERIALS, & FEATURES

- · Heavy-gauge, die-cast aluminum housing.
- Heat and impact resistant flat glass lens.
- Corrosion resistant electrocoat dark bronze finish (custom colors available).
- Hinged aluminum door frame incorporates stainless steel hardware.
- Continuous silicone gasket surrounds lens for weather tight seal.
- Correlated Color Temperature of (5000°K) for greater visibility and safety.
- High Output Cree COB LED's.
- High power factor, low THD driver with 10kV Surge Protection.
- InstantON flicker-free Cold Start and Hot Re-Start.
- Up to 15 years Maintenance free operation.
- 5 Year Warranty on complete fixture. (LED's, Driver, & Housing)
- **Optional:** Bi-Level Dimming, 0-10V Dimming, Remote Monitoring and ON/ OFF Control, DC 24V Operation Solar Compatible

Sample Number: LED-21080FCT-UNV-0-10VDIM-850-LD-120-BRZ Custom options and accessories available. Please consult factory

Series	Wattage	Lens	Voltage	Options	Color Temp	Accessories	Color	
		-						
LED-21 = Wall Pack	080 = 80 W 100 = 100 W	FCT = Full Cut-Off Type	UNV = 120-277 VAC 347V = 347 VAC 480V = 480 VAC 24VDC = 24VDC	O-10VDIM = 0-10V Dimming BL-DIM = Bi-Level Dimming * * Includes Motion Sensor ** Contact Factory for dimming options	835 = 3500°K 841 = 4100°K 850 = 5000°K * * Standard	LD-120V = Photocell 120VAC LD-277V = Photocell 277VAC MD = Motion Sensor ON/OFF	BRZ = Bronze * Custom Colors Available	





lightinnovations@work™



PRODUCT INFORMATION

Model No.	Description	Rated Watts	lnput Watts	Initial Lumens	Universal Line Voltage (VAC)	Max Line Current (Amp) @ 120 - 277	THD	Power Factor	Weight
LED-21080FCT-UNV	Wall Pack - Full Cut-Off	80	83	6,723	120-277	0.69 - 0.30	<20%	>0.90	20 lbs
LED-21100FCT-UNV	Wall Pack - Full Cut-Off	100	102	7,956	120-277	0.87 - 0.37	<20%	>0.90	20 lbs

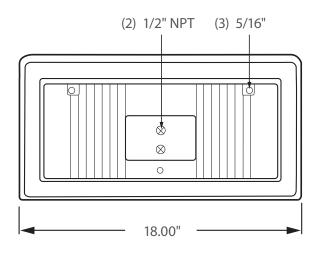
SPECIFICATIONS

- Driver Constant Current .
- . Start MethodInstantON
- Hot Re-startInstantON
- Driver UL RatingClass 1
- Sound RatingClass A
- ANSI Surge Protection IEEE C62.41 C High
- Driver Off-State Draw0 Watts
- Universal Input Line Voltage 120-277 VAC

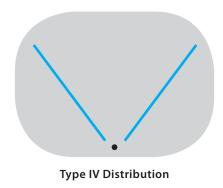
- Lumen Maintenance @50,000Hrs>70%

· · · · · · · · ·	Color Rendering Index (CRI) Minimum Starting Temperature Maximum Starting Temperature Lumens per Watt Shock / Vibration Resistant Power Factor Total Harmonic Distortion Inrush Current Peak FCC Compliance ETL Listed / UL Standard 1598 Housing IP Rating Driver IP Rating	40°C .+50°C .> 70 .Yes .> 0.90 .< 20% .< 10 Amp .Part 15, Subp. C .Yes .IP65
•	Driver IP Rating	.IP67
•	Warranty	.5 Year

MOUNTING OPTIONS



PHOTOMETRICS (See Complete IES File)



Neptun Light, Inc. reserves the right to change materials or modify the design of its product without notification as part of the company's continuing product improvement program. ©2002-2013 Neptun Light, Inc. All rights reserved.

Spec. Rev. 1-2015