
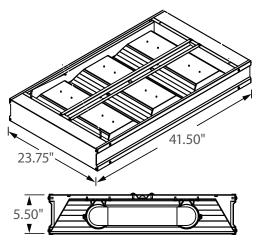


# INDUCTION

## 3 LAMP LOW-PROFILE HIGH-BAY FIXTURES





# Incredible 100,000 hrs

### GENERAL DESCRIPTION

Neptun's Low Profile high bay fixtures feature a rugged design to be used in high ceiling applictions. The custom anodized aluminum reflectors are designed to provide maximum illuminance on the intended surface. The LP3 series fixture is offered in a variety of wattages to provide maxium flexability in a variety of applications. It can replace existing HID fixtures up to 1000W.

#### APPLICATION

- · Warehouse Lighting
- · Factory Lighting
- Retail Lighting
- Showroom Lighting
- **Grocery Store Lighting**
- **Tennis Court Lighting Gymnasium Lighting**

## STRUCTURE, MATERIALS, & FEATURES

- · Formed stainless steel housing with screwed assembly construction.
- Custom designed anodized aluminum reflectors for superior illuminance.
- Corrosion resistant electrocoat white finish (custom colors available).
- Supplied with Gripple cables for suspended mounting.
- Inductively coupled rectangular induction bulb.
- High power factor, low THD electronic ballast.
- Instant-On flicker-free Cold Start and Hot Re-Start.
- High quality glare-free light with high CRI above (83).
- Bright white light (5000°K) for greater visibility and saftey.
- Advance phosphors for high lumen output and high lumen maintenance.
- Up to 20 year maintenance free operation.
- 10 Year Warranty.

### ORDERING INFORMATION

Sample Number: LP3-600-UNV-850-MD-WG Custom options and accessories available. Please consult factory

Series	Lamp Wattage	Voltage	Color Temp	Accessories	Options		
	-		_				
LP3 = 3 Lamp Low Profile	<b>450</b> = 450 W <b>600</b> = 600 W <b>750</b> = 750 W	<b>UNV</b> = 120-277 VAC <b>480</b> = 347-480 VAC	<b>830</b> = 3000°K <b>841</b> = 4100°K <b>850</b> = 5000°K* * Standard	LD-120V = Photocell for 120V LD-277V = Photocell for 277V DD = Day Light Harvesting Detector MD = Motion Sensor Detector	C3* = 3' Cord-No Plug (other lengths available by specifing cord length C6 = 6' cord)  PC3 = 3' Cord with NEMA Plug (verify plug type when ordering)  WG = Wire Guard PL = Polycarbonate Lens * Standard		







# INDUCTION 3 LAMP LOW-PROFILE HIGH-BAY FIXTURES

### **PRODUCT INFORMATION**

Model No.	Description	Rated Watts		Initial Lumens	Universal Line Voltage (VAC)	Max Line Current (Amp) 120 - 277	THD	Power Factor	Weight
LP3-450	3 Lamp Low-Profile Fixture	450	465	36,000	120-277	3.93-1.70	<10%	0.98	40 lbs
LP3-600	3 Lamp Low-Profile Fixture	600	630	48,000	120-277	5.25-2.27	<10%	0.98	40 lbs
LP3-750	3 Lamp Low-Profile Fixture	750	795	60,000	120-277	6.12-2.84	<10%	0.98	40 lbs

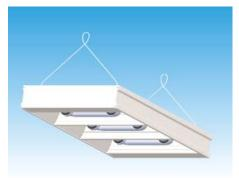
### **SPECIFICATIONS**

	Ballast Type	Electronic
	Start Method	
	Hot Re-start	
	Universal Input Line Voltage	120-277 VAC
	Input Line Frequency	50/60 Hz
	Lamp Operating Frequency	250 kHz
	Ballast Off-State Draw	0 Watts
	Sound Rating	Class A
	Lamp / Ballast System Life	100,000 Hrs.
	Lumen Maintenance @75,000Hrs	> 70%
	Color Temperature	5000°K
•	Color Rendering Index (CRI)	83

· Minimum Starting Temperature	20°F
· Maximum Starting Temperature	
· Lumens per Watt	80
· Shock / Vibration Resistant	Yes
Power Factor	> 0.98
· Total Harmonic Distortion	< 10%
· Inrush Current Peak	< 10 Amp
· ETL Listed / UL Standard 1598	Yes
FCC Compliance	Part 18, Subp. C
· IP Rating	IP43
· Warranty	10 Year

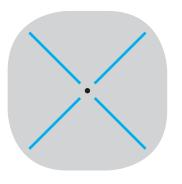
### **MOUNTING OPTIONS**

### **Hanging Mount**



Supplied with Gripple Hangers

### PHOTOMETRICS (See Complete IES File)



Type V Distribution