CLP-3096

Architectural LED Bollard

DESIGN-FUNCTION-QUALITY





CLP-3096 is Designed with a Domed Top to create a Sophisticated Look. It is built with Cast Aluminum Housing and is Assembled with a Clear Acrylic Lens for durability. The CLP-3096 is ideal for Exterior Locations such as Pedestrian Walkways, Exterior Grounds of Office, Apartment Buildings, Hotels and Parks.

-10 year/100,000 hour limited warranty.

Feactures

- Energy Savings: Over 66% compared to HID light sources
- Improved lumen maintenance.
- Manufactured with high efficient Phillips® Lumiled LED'S.
- Operating Temperatures: -30°C ~ 60°C.
- Driver: Constant current, 120-277v, 50/60Hz.
- IP 65, suitable for wet locations.
- Photo Cell, Wireless Controls or Emergency Battery (Optional).
- Operating life: >200,000 hours

Construction

- Housing is heavy-duty die-cast aluminum
- 3 Mil Powder Coat Bronze Finish (Standard)
- Clear Acrylic Lens (Standard)
- Glass Refractor GR3 (Type 3), GR5 (Type 5) or Cast Grill 45° (Optional)

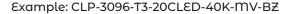
Glass Refractor





TYPE 3 (T3)

TYPE 5 (T5)







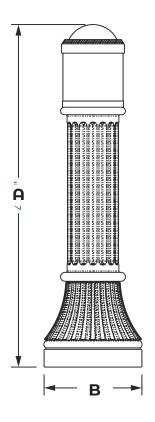


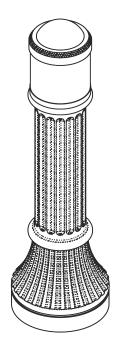


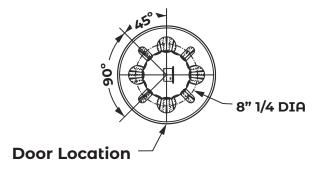




Cat #	Distribution	Wattage	Color Temp.	Voltage	Finish	Options
CLP-3096	Cast Grill 45° (CG45) Glass Refractor Type 3 (GR3) Type 5 (GR5)	15W (15CLED) 20W (20CLED) 30W (30CLED)	3000K (30K) 4000K (40K) 5000K (50K)	120-277V (mv) 480V (HV)	Black (BLK) White (WHT) Silver (SLR) Bronze (BRZ) Graphite (GPH) Marine Grade (MG) Custom (CST	Photocell (PC) Wireless Controls (WC) Emergency Battery Backup (EMR) Anchor Bolt Kit (4) 3/8 x 12 " Long Anchor Bolts (BAK12)







 Dimensions

 Cat#
 A
 B

 CLP-3096
 45" 1/2
 13"

Anch	nor	Bolt	S
(4x)3/8	X 12	2" Lc	ng

Cat #	Input Power	Lumen Output	LPW	Color Temp. (CCT)	CRI	Rated Life (L70)	Imput Voltage
CLP-3096-15CLED	20W	2,754	183	5000K	70+	>200,000	120-277V
CLP-3096-20CLED	25W	3,308	165	5000K	70+	>200,000	120-277V
CLP-3096-30CLED	35W	4,403	146	5000K	70+	>200,000	120-277V